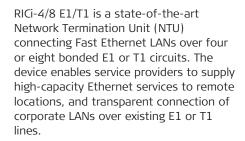


# RICi-4/8 E1/T1

# Fast Ethernet over Four or Eight E1 or T1 NTUs

- Connecting Fast Ethernet LANs over up to four or eight bonded E1 or T1 circuits utilizing Multilink PPP, bridging the bandwidth gap between E1/T1 and E3/T3
- Certified by the Metro Ethernet Forum (MEF) for MEF 9 EPL
- VLAN tagging, stacking, and stripping fully separates Ethernet user traffic from management data
- Monitoring diagnostic tools for quick fault isolation on TDM and Ethernet ports
- Bidirectional fault propagation of MLPPP link errors to the Ethernet port and Ethernet port errors to the MLPPP port



# MARKET SEGMENTS AND APPLICATIONS

The device can be used in a point-to-point application or in a hub-and-spoke topology, operating opposite RAD's Egate-100 and third-party gateways. Typical applications include:

- Ethernet private Line/LAN services
- IP DSLAM, cellular IP, and WiMAX base station backhauling
- Interoffice or enterprise LAN connection.

RICi-4/8 E1/T1 uses bonding to create a scalable, large virtual pipe comprised of up to four or eight E1 or T1 lines using Multilink PPP (MLPPP). The bonding is performed at the E1/T1 level, providing flexible bandwidth for different applications.

# **EHTERNET**

# Quality of Service (QoS)

The VLAN priority (802.1p), DSCP, and per port priority schemes enable users to define four QoS levels according to application requirements. This concept

provides high priority to real-time applications such as voice and video.

#### **Ethernet OAM**

The unit provides Ethernet OAM based on 802.1ag and Y.1731 to enable Ethernet service providers to monitor their services proactively, measure end-to-end performance, and guarantee that the customers receive the contracted SLA. Fault monitoring and performance measurement include Frame Delay, Frame Delay Variation, Frame Loss, and Frame Availability

### **Bridge**

The internal bridge can be configured to filter or transparent mode. In filter mode, the bridge learns MAC addresses and filters local traffic accordingly. In transparent mode, it forwards the received packets, ignoring the MAC addresses.

# **Traffic Separation**

VLAN tagging, stacking, and stripping at ingress and egress enable transporting user traffic transparently, keeping all the user VLAN settings intact. Management traffic and user Ethernet traffic are transported together on the same Ethernet flow and can be separated by different VLANs, thus ensuring high traffic security.





# **Adjustable Transmit Queues**

The size of the transmit queues is adjustable to achieve optimal throughput versus delay combination, according to the application requirements.

#### Frame Fragmentation

Frame fragmentation is enabled by controlling the size of the Maximum Transmit Unit (MTU) to achieve optimal throughput versus delay combination, according to the application requirements.

# **Delay Compensation**

The device compensates for a differential delay of up to 50 ms between traffic received on different circuits.

#### **RESILIENCY**

## **Fault Propagation**

If a failure is detected on the MLPPP port, the fault propagation mechanism deactivates the Fast Ethernet links. This enables routers and switches on both ends of the link to reroute the traffic.

If a failure occurs on an Ethernet port, the fault propagation mechanism reports it to the remote device using OAM 802.3-2005 (formerly 802.3ah) notification. According to your configuration, the mechanism may close the MLPPP port, thus blocking the management path to the remote device.



# Fast Ethernet over Four or Eight E1 or T1 NTUs

## MANAGEMENT AND SECURITY

The devices can be managed inband from the Fast Ethernet user ports or the E1/T1 ports (via the MLPPP link). Access is available using Telnet, Web browser, and SNMP. Local management is performed via an ASCII terminal.

The following security mechanisms are provided:

- Access control for SNMP, Telnet, and Web-based management interfaces
- SSL/SSH for secure Telnet and Web access
- RADIUS protocol for password management and user authentication.

# **OPERATION AND MAINTENANCE**

#### **SYSLOG**

System logs are forwarded to the network according to predefined criteria.

## MONITORING AND DIAGNOSTICS

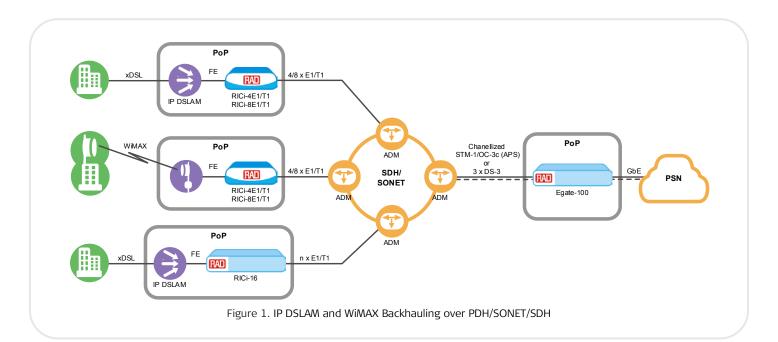
Comprehensive diagnostic capabilities:

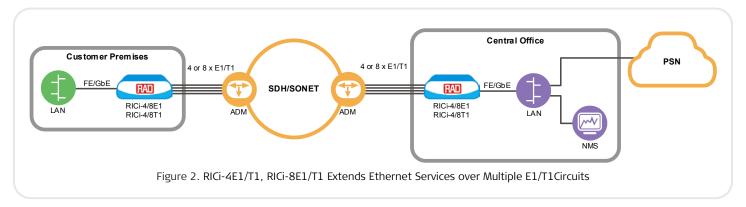
- Ping test and route trace for checking IP connectivity
- BERT and remote loopback on E1/T1.

#### **Loop Detection**

E1/T1 loops are immediately detected when they occur, avoiding the resulting Ethernet loops and Ethernet storms. The unit automatically recovers when the TDM loop clears.

# **Applications**





# **Specifications**

#### **E1 INTERFACES**

**Number of Ports** 

4 or 8

Compliance

G.703

**Data Rate** 

2.048 Mbps, unframed

Line Code

HDB3, AMI

Line Impedance

120 $\Omega$ , balanced 75 $\Omega$ , unbalanced

**System Clock** 

Internal or loopback timing

Connector

RJ-45, balanced

Two BNC, unbalanced (via adapter cable)

# T1 INTERFACES

#### **Number of Ports**

4 or 8

Compliance

T1.403

Data Rate

1.544 Mbps

Line Code

B8ZS, AMI

Framing

Framed (ESF)

Line Impedance

 $100\Omega$ , balanced

System Clock

Internal or loopback timing

Connector

**RJ-45** 

# **WAN PROTOCOL**

Type

PPP, MLPPP (BCP)

MTU Size

80 to 1900 bytes, user-configurable

# **Delay Compensation**

Up to 50 ms

#### **ETHERNET INTERFACES**

# **Number of Ports**

4

#### **Port Combinations**

4 built-in electrical

2 built-in electrical + 2 fiber optic (SFP)

#### SFPs

For full details, see the SFP Transceivers data sheet at <a href="https://www.rad.com">www.rad.com</a>

**Note:** It is strongly recommended to order this device with **original** RAD SFPs **installed**. This will ensure that prior to shipping, RAD has performed comprehensive functional quality tests on the entire assembled unit, including the SFP devices. RAD cannot guarantee full compliance to product specifications for units using non-RAD SFPs.

#### Type

10/100 Mbps, autonegotiation, full/half duplex, flow control, MDI/MDX crossover

### Connector

RJ-45 for electrical (100BaseTx) LC (SFP-based) for optical (100BaseFx)

# Max Frame Size

1900 Bytes

# Compliance

IEEE 802.3 and 802.3u, relevant sections

## BRIDGE

# LAN Table

Up to 2,048 MAC addresses (learned)

# **Operation Mode**

VLAN-aware, VLAN-unaware

#### Filtering and Forwarding

Transparent or filtered

# **MANAGEMENT**

### **Terminal Control Port**

Type: RS-232/V.24 (DCE asynchronous) Data rate: 9.6, 19.2, 115.2 kbps Connector: 9-pin, D-type, female

# **DIAGNOSTICS**

# **Loopback Tests**

E1/T1 remote loopbacks

#### BERT

E1/T1 Bit Error Rate Test

#### **GENERAL**

#### Indicators

PWR (green) – Power status TST (green) – Self test status ALM (red) – Alarm status

# **Physical**

Height: 43.7 mm (1.7 in) (1U)
Width: 21.5 cm (8.5 in)
Depth: 30.0 cm (11.8 in)
Weight: 2.2 kg (4.7 lb)

# Power

AC/DC: 100-240 VAC, 50/60 Hz or 48/60 VDC nominal (40-72 VDC)

# **Power Consumption**

9W max

# Environment

Temperature:

Standard enclosure:

0 to 50°C (32 to 122°F)

Temperature-hardened enclosure: -22 to 70°C (7.6 to 158°F)

Humidity: Up to 90%, non-condensing

# **RICi-4/8 E1/T1**

# Fast Ethernet over Four or Eight E1 or T1 NTUs

# **Ordering**

# **RECOMMENDED CONFIGURATIONS**

#### RICI-4E1

Fast Ethernet Network Termination Unit, 4 E1 ports

# RICI-4E1/U

Fast Ethernet Network Termination Unit, 4 unbalanced E1 ports

#### RICI-4T1

Fast Ethernet Network Termination Unit, 4 T1 ports

# RICI-8E1

Fast Ethernet Network Termination Unit, 8 E1 ports

# RICI-8E1/U

Fast Ethernet Network Termination Unit, 8 unbalanced E1 ports

# RICI-8T1

Fast Ethernet Network Termination Unit, 8 T1 ports

## SPECIAL CONFIGURATIONS

Please contact your local RAD partner for additional configuration options

# SUPPLIED ACCESSORIES

AC power cord (when AC power supply is ordered)

DC connection kit (when DC power supply is ordered)

# CBL-RJ45/2BNC/E1

Adapter cable (if unbalanced E1 interface is ordered)

#### **OPTIONAL ACCESSORIES**

#### RM-35/@

Hardware kit for mounting one or two units in a 19-inch rack

- Specify rack-mounting kit type
  - P1 For mounting one unit
  - P2 For mounting two units

#### WM-35

Hardware kit for mounting one RICi-4 or RICi-8 unit on a wall

# CBL-DB9F-DB9M-STR

Control port cable

Pulse Supply 909 Ridgebrook Road., Sparks, Maryland 21152, USA TEL: +1-410-583-1701 FAX: +1-410-583-1704

E-mail: sales@pulsesupply.com https://www.pulsesupply.com/rad



