HBT

High Speed Bit Error Rate Tester



FEATURES

- High Speed Bit Error Rate Tester for sync links
- Data rates from 32 kbps to 2.048 Mbps
- Several test patterns
- Internal or external clocking
- Interface modules:
 V.35, X.21, RS-530,
 V.24/RS-232,
 G.703 2.048 Mbps (unframed),
 G.703 1.544 Mbps (unframed),
 G.703- 64 kbps
- Simple straightforward operation

DESCRIPTION

- HBT is a Bit Error Rate Tester for testing synchronous modems and other DCEs.
- HBT operates at data rates from 32 kbps to 2.048 Mbps, including 1.544 Mbps, and supporting all n x 56 kbps and n x 64 kbps data rates.
- When testing a DCE, a loop is performed, sending the data back to HBT. HBT compares the received pattern with the transmitted pattern and presents the result on an LCD display, counting bit errors, sync loss number, block errors and error-seconds. HBT also features an INJECT ERROR push button which enables the user to check the tester and the line by introducing errors in the transmitted data stream.

- Five test patterns are available: 511 pseudo-random, 2047 pseudo-random, 7 space 1 mark, 7 mark 1 space and alternating mark/space. Block size can be set to 512 bits, 1000 bits, 1024 bits, 2048 bits and 10 kbits.
- HBT can generate its own clock or receive clock from the connected DCE.
- HBT supports the following interfaces: V.35, X.21, RS-530, RS-232, G.703-2048 Mbps, G.703-1.544 Mbps and G.703-64 kbps by means of field-replaceable modules (see Ordering). Module replacement is straightforward and simple.
- Setup and operation are initiated from the front panel using soft keys and interactive menu selection on an LCD message display. Ten LED indicators display the activity of the interface signals.
- HBT is supplied in a convenient hand-held case. It is powered by a detachable external power supply unit.



High Speed Bit Error Rate Tester

SPECIFICATIONS

Clock Source Internal or external

Data Rates

X56: 56K, 112K, 168K, 224K, 280K, 336K, 392K, 448K, 504K, 560K, 616K, 672K, 728K, 784K, 840K, 896K, 952K, 1.008M, 1.064M, 1.12M, 1.176M, 1.232M, 1.288M, 1.344M, 1.4M, 1.456M, 1.512M, 1.568M, 1.624M, 1.68M, 1.736M, 1.792M

X64: 32K, 48K, 64K, 128K, 192K, 256K, 320K, 384K, 448K, 512K, 576K, 640K, 704K, 768K, 832K, 896K, 960K, 1.024M, 1.088M, 1.152M, 1.216M, 1.28M, 1.344M, 1.408M, 1.472M, 1.536M, 1.544M, 1.6M, 1.664M, 1.728M, 1.792M, 1.856M, 1.92M, 1.984M, 2.048M

E1 supported by 2.048 Mbps T1 supported by 1.544 Mbps

RTS

Controlled by user

APPLICATION

Interface

Choice of eight field-replaceable modules:
V.35, X.21, RS-530,
V.24/RS-232 (limited to 64 kbps),
G.703-E1 balanced unframed (2.048 Mbps only),
G.703-E1 unbalanced unframed (2.048 Mbps only),
G.703-T1 unframed (1.544 Mbps only) and
G.703-64 kbps

Power 115V / 230V (±10%)

Physical HBT:

Length: 17.5 cm / 7.0 in Width: 9.5 cm / 3.8 in Height: 4.0 cm / 1.6 in Weight: 405g / 14 oz HBT Power Supply Unit:

Length: 12.5 cm / 4.7 in Width: 6.5 cm / 2.5 in Height: 4.0 cm / 1.5 in Weight: 340g / 12 oz

Environment

Temperature: 0°-50°C/32°-122°F Humidity: Up to 90%, non-condensing

ORDERING

When ordering, please specify the interface required by the tester. Additional interface modules can be ordered separately.

HBT/*/#

High Speed Bit Error Rate Tester

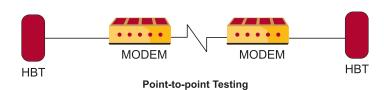
HBT-M/#

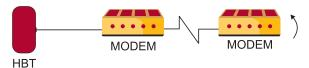
Interface Module for HBT

Specify:115 for 115V operation230 for 230V operation

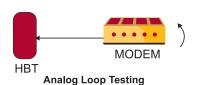
G703-64 for 64 kbps

Specify type of interface
V24 for V.24/RS-232
V35 for V.35
530 for RS-530
X21 for X.21
G703-E1 for E1 balanced
G703-E1/UB for E1 unbalanced
G703-T1 for T1





Remote/Digital Loop Testing





Pulse Supply 909 Ridgebro

909 Ridgebrook Road., Sparks, Maryland 21152, USA TEL: +1-410-583-1701 FAX: +1-410-583-1704

E-mail: sales@pulsesupply.com https://www.pulsesupply.com/rad